WIRELESS OPTION AVAILABLE





PXB:7.5 PORTABLE X-RAY BETATRON

PIPELINE CRAWLERS • BETATRON PORTABLE X-RAY • DIGITAL RADIOGRAPHY

The PXB:7.5 portable X-Ray Betatron is designed to produce high energy ionising radiation for industrial radiographic non-destructive testing.

The PXB:7.5 contains no moving parts (excluding cooling fan) and no circulating liquids, radiation outside the main beam are low, so safe working distances are moderate. After demarcation of dose rate boundaries, the betatron may be used at external sites or in fabrication workshops with little or no additional screening.

The **PXB:7.5** produces radiographs of very high contrast, sensitivity and resolution. Half Value Layer (HVL) STEEL: 32mm. The PXB:7.5 is recommended for radiographic testing of weld joints and castings with a steel thickness of 50 to 300mm, concrete and other materials from 200 to 1200mm. The irradiation field equals 250mm x 250mm @ 1M focal distance. In operation the PXB:7.5 has no need for compensating filters that improves the uniformity of the radiation field. The PXB:7.5 is far less costly than other NDT accelerators such as 'Linacs'.

The PXB:7.5 can replace cobalt isotope gamma sources which may not give acceptable quality and require costly periodic replenishment. Compared to cobalt, the Betatron's shot time is drastically reduced and the extremely small focal spot size provides a sharper, higher quality radiograph, thus increasing production rate and profit.

APPLICATIONS:

JME's range of Betatron systems have been supplied for a wide variety of applications within many sectors of the NDT industry. Examples of the work we have previously supplied systems for include but are not limited to the inspection of:

- Large Forgings Castings Valves Beams Ships Hulls Pressure Vessels
- Engine Blocks Thick Welds Composites Reinforced Concrete Buildings
- Bridges Cargo Security Scanning Solutions

ALSO AVAILABLE AS A 'WIRELESS' SYSTEM.

CONTACT **JME** FOR INFORMATION REGARDING SERVICE PACKAGES AND EXTENDED WARRANTIES

TECHNICAL SPECIFICATIONS

Maximum X-Ray Output

75 MeV

Dose Rate at 1m (3.3ft)

>5R/minute

Focal Spot Size

0.3 x 3 mm

Duty Cycle Radiation Beam

75% per hour

Beam Coverage

250 x 250mm @ 1m

Radiographic Sensitivity

Down to 1%

Supply Voltage

Single-phase, 110V or 220V, 50/60Hz

Adjustment Range of Energy

2.0 to 7.5MeV in 0.1MeV increments

Power Consumption

3.0kW 13.6A @220V, 27A @ 110V)

Standard Cable Length

PSU to Radiator 5m - PSU to Control Panel 15m Mains Supply to Power Unit 5m

Recommended 10kVA

Please contact JME for more information.

Min Dose: (in air @ 1m per minute)

Number of Pulses per second:

200

Time Between Pulses:

Pulse Duration:

Dose Per Pulse: (in air @ 1m)

0.416mR

DIMENSIONS AND WEIGHT

Accelerator (Radiator)

700 x 430 x 355mm 109ka **Power Unit** 607 x 450 x 570mm 94ka

Control Panel

305 x 275 x 150mm 4.2kg

THE **NDT** INDUSTRY FOR OVER **35**



CALL OUR SALES TEAM FOR MORE INFORMATION +44 (0)1502 500969

JME LTD. ELECTRON HOUSE, OLD NELSON STREET



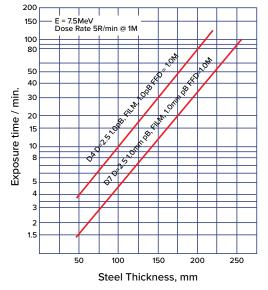


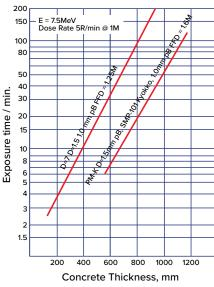


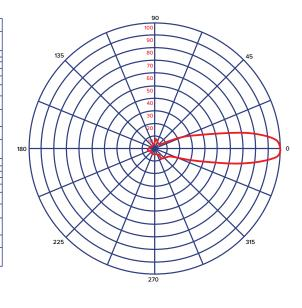
VIEW MORE INFORMATION ABOUT THE PORTABLE X-RAY BETATRON SYSTEMS at www.jme.co.uk

PXB7.5D DOSE RATE DISTRIBUTION IN THE HORIZONTAL PLANE

Degrees	0	22.5	45	67.5	90	112.5	135	157.5
Dose rate %	100	23	6.7	6.3	2.9	2.5	3.5	4.5
Degrees	180	202.5	225	247.5	270	292.5	315	337.5
Dose rate %	4.3	3.3	3.5	5.5	4	5	10.5	17







FEATURES

- Inert when not powered
- Instant Stop of X-Ray / Cut off
- RF Wireless E-stop (optional extra)
- CNSC Approved
- Completely Portable

- Output energy selectable up to 7.5 MeV
- Excellent sensitivity and resolution
- Penetrates upto 11.81 inch's (300mm)
- of steel, 39.37 inch's (1m) concrete*

REQUIRED RELATIVE DOSES IN COMPARISON WITH D7 FILM UNDER SIMILAR CONDITIONS

Film type	D4	MX5	AX	CX	PT-1	PT-4M
Dose coefficient	2.65	2.8	1.25	0.57	0.53	1.6
relative to D7						

AVAILABLE MODELS











SALES AND MANUFACTURING +44 (0)1502 500969 - sales@jme.co.uk

ALL GOODS AND SERVICES ARE SOLD SUBJECT TO THE TERMS AND CONDITIONS OF JME. A COPY OF THESE TERMS AND CONDITIONS IS AVAILABLE UPON REQUEST. ALL BRAND NAMES AND PRODUCT NAMES WHERE LISED ARE ACKNOWLEDGED TO BE TRADEMARKS OF THEIR RESPECTIVE HOLDERS











^{*}Dependent on Model